CATALOGUE No. 9.

W. CUSHING & SONS having made the construction of COPPER WEATHER VANES and EMBLEMATIC SIGNS a specialty for the last forty years, now present the results of their labor in this the Ninth Edition of their ILLUSTRATED CATALOGUE.

We herein show Designs for CHURCHES, PUBLIC BUILDINGS, RESIDENCES, STABLES, & c.

We are constantly making and adding New and Original Desings to our List.


We can furnish VANES or EMBLEMS of any size or design from Architects' or other Drawings.

In ordering our Vanes, please describe each Design by the name, length, and number in this Catalogue, and give distinct shipping directions.



Our VANES and BALLS are made entirely of COPPER, and Gilded with twenty-three carat Gold Leaf, and will not corrode or discolor, but remain bright and clean for many years.







The price of each VANE includes Wrought Iron Spire With Steel Spindle; Cardinal Points, Gilt Letters, and Two Copper Balls.



DIRECTIONS FOR PUTTING UP VANES.

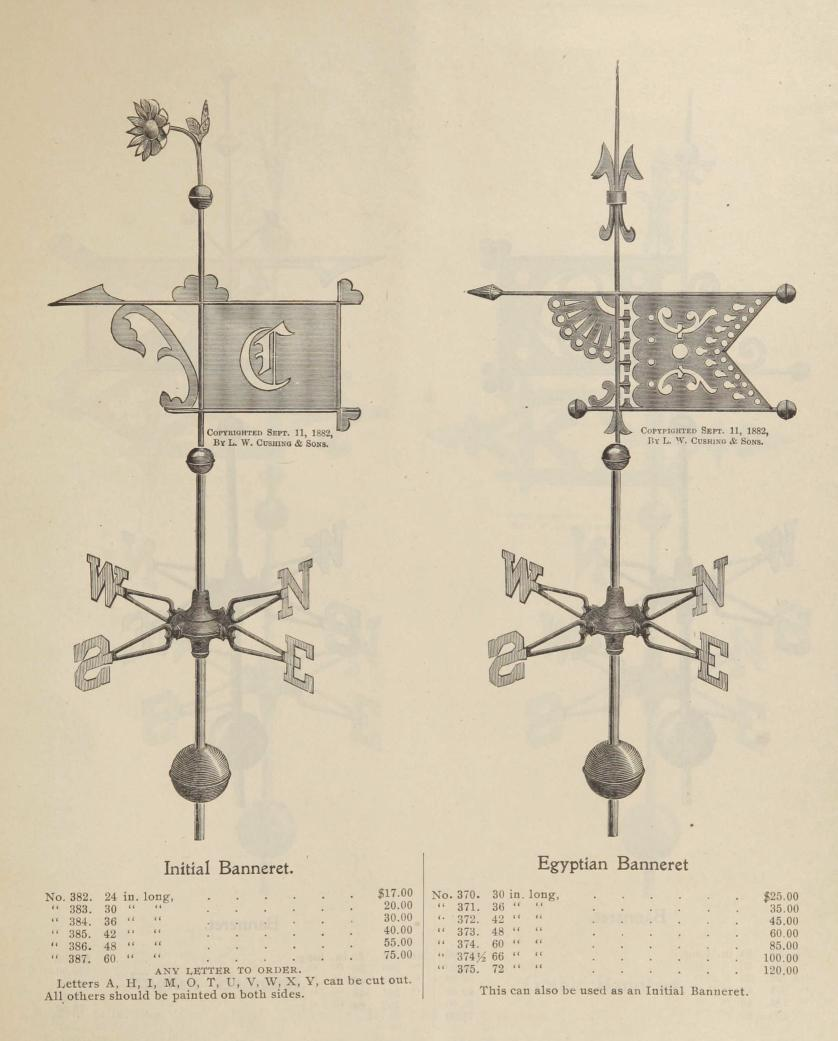
If the Cupola is finished with a wooden post or finial, there should be an iron ring fitted on to the upper end to prevent spiltting.

Bore a hole ten inches deep, ¼ or ½ of an inch larger than the spire, then bore two inches deeper the same size of the spire,

For large Vanes, bore this hole sixteen inches deep, ½ or ¾ inch larger than the Spire, then bore two inches deeper the same size of the Spire.


Set in the spire, and drive in long tapering wooden wedges covered with white lead or plastic cement, plumbing the spire as you drive the wedges. Put on the large Ball, letting it rest on the top of the finial, then put on the letters, setting the letter N to the North by compass, or the North Star, put on the small Ball, and then the Vane,

NOTE. Do not handle the Gilded parts without using cotton or soft tissue paper in the hand.




Any Letter or number cut out, or painted on, without extra charge.

Illustrated Catalogue of Copper Weather Vanes,



Ethan Allen

				Two	SI	zes — F	ULL	BODIE	D.		
No.	1.	29	in.	long	,						\$25.00
"	2.	45	"	"							65.00
"	1.	20	"	"	to	Wagon	, full	length	, 40	in.,	50.00
"	2.	45	"	"		"		"	50	in.,	100.00
66	1.	29	"		to	Sulkey	, .				45.00
	2.	TO		"		16					95.00
"	1.	40		"	to	Jockey	, .				35.00
	2.	TO	"	"		"					85.00
"	1.	29	"	"	to	Bridle					28.00



Patchen.